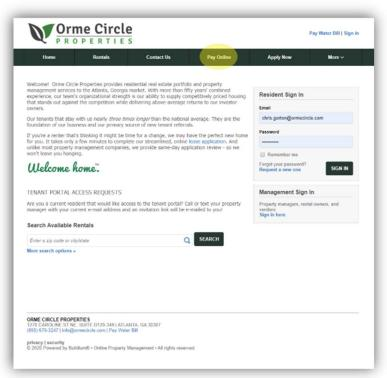
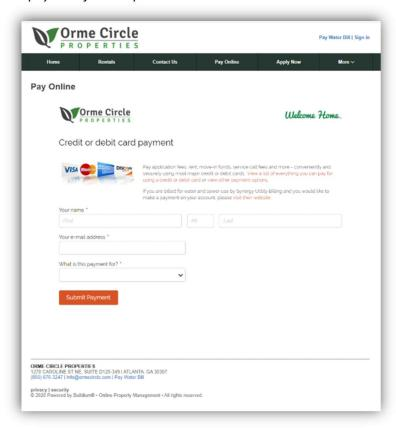
## How to make a payment on the Orme Circle Properties website

Among the many payment options we offer our tenants is the ability to make a payment using a debit or credit card. It's fast and convenient and can be done right from our public website – which means that you don't need a user name or password.


1. To make a payment, go to http://ormecircle.com and click Pay Online, as highlighted below.




2. Next, enter your name and e-mail address, as indicated on the payment form. Select *Rent payment* from the *What is this payment for?* drop down list.



3. Once you select Rent payment, select your rental unit street address from the list, as highlighted below.



4. Next, enter the dollar amount of your payment and indicate if the amount you are paying is the total amount due on your account or another amount.



5. Next, enter your debit or credit card details, as shown below, and when you have finished, click *Submit Payment*.

